

Bharat Heavy Electricals Limited

Sub-Contracting (Turbine)

HEEP, BHEL, Ranipur, Haridwar-249403 (Uttarakhand) Ph. No.: 01334-285166. E-mail: parvind@bhel.in. subhra@bhel.in

Ref. No. AIX-T/6600/EOI/21-22/1

Date: 01.02.2022

Notice for Expression of Interest for empanelment of New Vendors

The Heavy Electrical Equipment Plant (HEEP), located in Haridwar, is one of the major manufacturing plants of BHEL. The core business of HEEP includes design and manufacture of large steam turbines, generators, condenser and so on.

We are looking for indigenous vendors who are capable of carrying out job work as mentioned in below table and as per Annexure-A.

Sa	Salient Details of Notice for Expression of Interest for empanelment of New Vendors EOI No. AIX-T/6600/EOI/21-22/1					
Sl. No.	Issue	Description				
1	Description of Job work	Controlled shot peening of blade aero foil of free standing LP turbine blades with fir tree roots and twisted aero foil sections having material grade X5CrNiCuNb16-4 (DIN 1.4542)				
2	Issue of EOI documents	From BHEL eProcurement website https://eprocurebhel.co.in/nicgep/app (Tender documents will be available for downloading from BHEL e-Procurement website till due date of submission)				
3	Due date of offer submission	Date: 25-02-2022 Time: 13:45 Hrs https://eprocurebhel.co.in/nicgep/app Offer to be submitted online only through e-procurement Portal. (Bidders are requested to visit website to view corrigendum/addenda/amendments/extension/modification etc. before submitting offer).				
4	Opening of EOI (Technical offer)	Date: 25-02-2022 Time: 14.00 Hrs Note: This EOI being an e-tender, it shall be opened online only through the E-Procurement Portal. Participating bidders may witness the opening online only.				
5	Latest updates	Latest updates on the important dates, Amendments, Correspondences, Corrigenda, Clarifications, Changes, Errata, Modifications, Revisions, etc. to EOI Specifications will be hosted in BHEL e-tender portal https://eprocurebhel.co.in/nicgep/app and not in the newspapers. Bidders to keep themselves updated with all such information				

Special Instructions:

- 1. Technical offers and inputs are required from vendors for establishment of controlled shot peening of blade aero foil of free standing LP turbine blades with fir tree roots and twisted aero foil sections having material grade X5CrNiCuNb16-4 (DIN 1.4542). Vendor to clearly describe their capabilities, deviations from specifications and should also suggest possible solutions.
- 2. Approximate annual requirement of shot peening on profile is 288 Blades per year.

- 3. This Expression of Interest (EOI) is for identification of prospective vendors and finalization of tender specifications only and not for procurement. There is no commercial aspects associated to this EOI.
- 4. BHEL reserves the right to evaluate the responses, based on technical merits, in the process of short-listing and identification of the prospective vendors for further discussions.
- 5. Performance of trial shot peening/ testing/ development etc. as mentioned in clauses of tender specifications are for indicative purpose only as these will be required during future tendering process for actual procurements only.
- 6. However, documents regarding PQR & technical conditions are to be submitted against EOL
- 7. Vendors are advised to conduct a pre-bid meeting for any technical clarifications and site visit if required. In case any clarification is needed or site visit is required, bidders may contact as per following details:
 - a. Sh. Sanjiv Kumar, Email: sanjivk@bhel.in, Mobile: +91 9410395965
 - b. Sh. Anil Kumar, Email: kanil@bhel.in, Mobile: +91 8171218048
 - c. Sh. Sandip Chakraborty, Email: csandip@bhel.in , Mobile: +91 9411501631

The offers received will be technically evaluated by BHEL & successful short listed vendors will be considered for our future requirements. The offers that do not meet our Technical requirements/PQR are liable to be ignored.

Following documents/information are to be necessarily filled and submitted along with the Technical offer:

- 1. Duly filled, signed & stampted Annexure-A (Technical Requirements/PQR).
- 2. Company Profile.
- 3. Financial report of the company.
- 4. Vendor to inform estimated delivery time for carrying out complete operation.

Only Technical BID along with the documents mentioned above should be submitted against Tender No. **AIX-T/6600/EOI/21-22/1**, Due Date-25.02.2022.

General Remarks:

- 1. This notification shall be published on www.bhel.com, www.eprocurebhel.co.in and www.hwr.bhel.com. The bidders will have to submit signed offer / bid through BHEL NIC portal only. Each page of quotation should be signed and stamped by authorized representative of vendor, else the offer is liable to be rejected. Unsigned bids are liable to be ignored.
- 2. Last date for downloading tender documents shall be 25.02.2022 till 13:45 Hrs. (IST). Tenders will be received up to 13:45 Hrs. (IST) on 25.02.2022 will be considered and opened on the same day at 14:00 Hrs. (IST).
- 3. No EMD & Tender fee are to be submitted.
- 4. The Quotation should be from the Principal / Original Manufacturer, failing which the quotation may likely to be ignored.
- 5. Late offers will not be considered in any case. BHEL will not be responsible for any type of delay.
- 6. Amendments / Corrigendum, if any, will be hosted on above websites only.

7. For any further details please log on to www.bhel.com, www.eprocurebhel.co.in or www.hwr.bhel.com.

Registration process for items required by BHEL is always open at https://supplier.bhel.in. Prospective suppliers (including MSEs & owned by SCs/STs) may visit this site and apply for registration in the respective unit.

E-Procurement Portal Inputs

Procedure for Submission of Offer for E-Tender procedure for Submission of Tender is available in the "Bidder Manual for BHEL Bidders" at E-tender portal https://eprocurebhel.co.in/nicgep/app. Terms and conditions mentioned therein shall form integral part of the NIT and bidders shall abide by the same.

Hardware and Software requirements for participating in e-tender

Please refer the website for the minimum system requirements and setting document for Bidders under the link: https://eprocurebhel.co.in/nicgep/app

Digital Signature

Bidders against tender will necessarily have to obtain class – III DSCs. Procedure for application is available on www.bhel.com. To know the procedure for obtaining Digital Signature Certificate (DSC), suppliers who are not having the DSC are advised to visit our website http://www.bhel.com/home.php/Tender Notifications/Sample Checklist.

NIC portal Helpdesk Contacts

For any technical related queries please call at 24 x 7 Help Desk Number

0120-4001 002

0120-4200 462

0120-4001 005

0120-6277 787

International bidders are requested to prefix 91 as country code

Email Support

Address: A) For any Issues or Clarifications relating to the published tenders, bidders are requested to contact the respective Tender Inviting Authority.

B) Technical support: eproc@nic.in

Note: Offers/tenders submitted in the E-tender portal shall only be considered for further evaluation. Offers sent by FAX / E-mail / any mode other than E-tender would not be entertained.

The Tenderers must submit their Tenders, as detailed below:

SPECIAL NOTE: All documents to be submitted should be uploaded in respective places in the E-Tender portal as per the list mentioned given in this NIT. BHEL shall not be responsible for incomplete documents.

For & ON BEHALF OF BHEL, HARDWAR Parvind Singh
Dy. Manager (AIX-T)

SCOPE:	NG FIR TREE ROOT TURBINE BLADES ESTABLISHMENT OF SHOT PEENING PROCESS ON PROFILE OF FREE STANDING FIR					
	TREE ROOT TURBINE BLADES.					
	NOTE:					
	VENDOR SHOULD FILL THE "OFFE	ERED" COLUMI	N IN COMPLL	ANCE TO SPE	CIFIED	
	REQUIREMENTS AND ALSO "DEVI					
	FROM THE REQUIREMENT. DULY		•			
	CERTIFICATE SHOULD BE SUBMIT					
	INCOMPLETE, AMBIGUOUS OR UN			·	•	
	THE CLAUSES OF THE SPECIFICAT					
	NON-COMPLIANCE. ANY CHANGES	, -				
	CUM COMPLIANCE CERTIFICATE					
	MAY LEAD TO REJECTION OF THE		ILD AS NON	-COMI LIANC	LAND	
Clause	DESCRIPTION OF BHEL	REQUIRED	OFFERRED	DEVIATION	REMARKS	
No:	REQUIREMENT	REQUIRED	OFFERRED	DEVIATION	KEWIAKKS	
1.0	PURPOSE & WORKPIECE					
1.0	MATERIAL					
1.1	Controlled shot peening at blade	Vendor to				
	aerofoil is required for free standing	comply.				
	LP turbine blades with fir tree roots	FJ				
	and twisted aerofoil sections having					
	material grade X5CrNiCuNb16-4					
	(DIN 1.4542) (tensile strength up to					
	1130 N/mm ² and hardness up to					
	335HBW).					
	The aerofoil of the blades are					
	manufactured by milling of forged					
	raw materials.					
	Also, the inlet edge of the blades are					
	laser hardened for corrosion					
	resistance (Hardness achieved after					
	laser hardening : ≥400 HV 0.1 at a					
	depth of 0.2 mm from surface) The shot peening process is required					
	so that no tensile residual stress					
	remains in blade profile after shot					
	peening process.					
1.2	Controlled shot peening is required	Vendor to				
- 	to be carried out with motion	comply and				
	actuation of shot peening nozzle by	provide				
	robotic arm having minimum 6 axes	details of				
	and 1 rotary axis for turn table for	their				
	blade movement/ rotation. Vendor	available				
	to provide details of available	resources.				
	facilities.					
2.0	BLADE DETAILS					
2.1	Blade drawings: Sketch 1, Sketch 2	Vendor to				
	are attached.	accept.				
2.2	Blade material: X5CrNiCuNb16-4	Vendor to				
	(DIN 1.4542)	accept.				

3.0	SHOT PEENING REQUIREMENTS		
	& PARAMETERS		
3.1	Required steel shots: Cast shot per AMS-2431/1 (45-52 HRC) or AMS-2431/2 (55-62 HRC) Alternatively: Conditioned Carbon steel cut wire shot globulated as per AMS 2431/3 (45-52 HRC) or AMS-2431/8 (55-62 HRC); condition in accordance with AMS-2431ff. Shot size: S 110 or S 170	Vendor to comply and provide details of their available resources.	
	Vendor to provide details of checking quality of steel shots. Vendor to provide name and details of shot supplier and provide test certificate of steel shots.		
3.2	Intensity and Coverage: 2 passes with an intensity of 0.10 – 0.15 mmA Coverage:100-150%. Position of almen strips are as per figure A of Annexure 1. Vendor to provide details of their available methods for coverage & intensity checking. Vendor to manufacture replica of original blade profile for fixing and positioning of almen strips and blocks on the blade profile. The profile co-ordinates of blades will be provided after signing of Non Disclosure Agreement by vendor with BHEL.	Vendor to comply and provide details of their available resources.	
3.3	Position of shot peening nozzle: Position of shot peening Nozzle should be perpendicular to blade profile at each area of shot peening.	Vendor to comply and provide details of their available resources (shot peening machine)	
3.4	Surface Finish: Homogeneous surface is to be achieved after shot peening.	Vendor to comply and provide details.	
3.5	Area of shot peening: Entire blade profile is required to be shot peened. The root of the blade should be properly masked to shield it from shots.	Vendor to comply and provide details.	

4.0	TRIAL AND DEVELOPMENT OF SHOT PEENING CAPABILITY AT VENDOR'S WORKS			
4.1	Vendor to prove out their process in their works in 2 number of each blade types as mentioned in clause 2.1.	Vendor to accept.		
4.2	Blades will be handed over to vendor against bank guarantee as per BHEL norms.	Vendor to accept.		
4.3	Vendor will be responsible for transportation to and fro vendor's and BHEL works.	Vendor to accept.		
5.0	ACCEPTANCE CRITERIA FOR ESTABLISHMENT OF SHOT PEENING PROCESS			
5.1	Vendor will carry out shot peening on the profile as required in drawing as per clause 3.0 on 1 number of each type of blades provided to them by BHEL. Upon shot peening, vendor will arrange to test the blades as below for acceptance (as per clause 5.1.1 & 5.1.2) and share the reports to BHEL. Upon successful establishment and acceptance of test results, representatives of BHEL will visit vendor's works for verification purpose when vendor will again perform the shot peening on the remaining blades to prove repeatability of their process and capability in presence of BHEL representatives. Vendor to submit details of parameters and achieved values for shot peening operations performed and submit the same to BHEL for verification as below: Air pressure, shot flow rate, shot size, nozzle diameter, nozzle distance from blade surface, peening time, almen strip details, average intensity, coverage, number of passes. All required tests will be performed and arranged by the vendor for all activities.	Vendor to accept.		

		T	T	1	1
5.1.1	Residual stress will be checked				
	with XRD method as below:				
5.1.1.1	Residual stress to be checked at 4	Vendor to			
	points at both suction and pressure	accept and			
	side as shown in figure C of	provide			
	Annexure 1. There should not be	details.			
	any tensile residual stress at all				
	measured points for acceptance.				
5.1.1.2	Residual stress to be checked at 8	Vendor to			
	points at 20 micron depth as shown	accept and			
	in figure D of Annexure 1 at Suction	provide			
	side of blade profile of laser	details.			
	hardened region (refer Figure B of				
	Annexure 1). There should not be				
	any tensile residual stress at all				
	Measured Points for acceptance.				
5.1.1.3	Vendor should have in house RSM				
	checking facility with them. In case				
	of out sourcing of testing, vendor to				
	provide details of testing				
	laboratories / facilities for checking				
	of residual stress measurement.				
5.1.2	Metallographic inspections				
	should be performed as below:				
5.1.2.1	Peened surface should be	Vendor to			
	homogeneous, free from material	accept and			
	irregularities e.g. micro cracks,	provide			
	material overlapping etc. Vendor to	details.			
	provide details of their testing				
	procedure.				
5.1.2.2	No bulging should occur. Vendor to	Vendor to			
	provide details of their testing	accept and			
	procedure.	provide			
		details.			
5.1.2.3	Coverage of peening should be as	Vendor to			
	per clause 3.2.Vendor to provide	accept and			
	details of their testing procedure	provide			
	e.g. optical & SEM investigation etc.	details.			
5.1.2.4	Suitable magnification (500X to	Vendor to			
	1000 X) of metallographic cross	accept and			
l		-	l	ĺ	1
	section of peened area should be	provide			
	section of peened area should be investigated via optical microscope	provide details.			
	investigated via optical microscope				
	•				

6.0	PRE QUALIFICATION			
	REQUIREMENTS			
6.1	Vendor must be a reputed OEM/	Vendor to		
	Organization/ institute which	comply and		
	provides controlled shot peening	provide		
	solutions, performs shot peening on	details.		
	blade profiles of free standing			
	turbine blades with fir tree roots			
	and twisted aerofoil sections of			
	reputed OEMs of turbine blades,			
	with steel shots of size S 110 or			
	higher.			
	Vendor must be having experience			
	of minimum 2 years for performing			
	shot peening as mentioned above			
	and supplying the blades to the Blade OEMs.			
6.2	Vendor to provide at least 2	Vendor to		
0.2	purchase order copies from blade	comply and		
	manufacturer(s). Price may be	provide		
	concealed in suitable manner. This	details.		
	is for establishment of vendor's	details.		
	credentials as per clause 6.1.			
6.3	Vendor to provide name, postal	Vendor to		
	address, email IDs and phone	comply and		
	number of the customer(s) as per	provide		
	clause 6.1, 6.2.	details.		
6.4	Vendor to provide performance	Vendor to		
	certificate/copy of MOM/	comply and		
	acceptance certificate from the	provide		
	referred customer at clause number	details.		
	6.2 regarding satisfactory			
	performance of their shot peening			
	services.			
6.5	BHEL may verify feedback of	Vendor to		
	referred customer.	accept.		
6.6	BHEL reserves the right to verify	Vendor to		
	the information provided by	accept.		
	vendor. In case the information			
	provided by vendor is found to be			
	false/ incorrect, the offer shall be			
	rejected and legal action may be			
	taken as per BHEL policies.			

Annexure -1

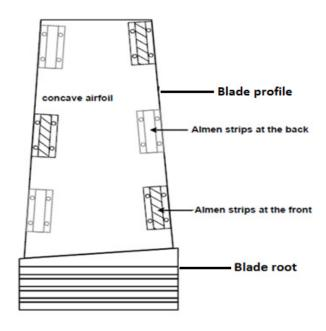


Figure A: Position of Almen strip at the blade profile

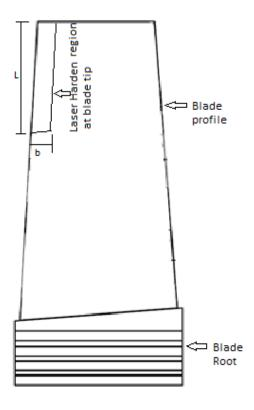


Figure B: Position of Laser harden region in the blade drawing

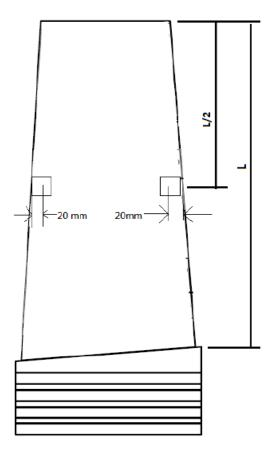


Figure C: Positions of residual stress measurements at suction and pressure side of blade profile.

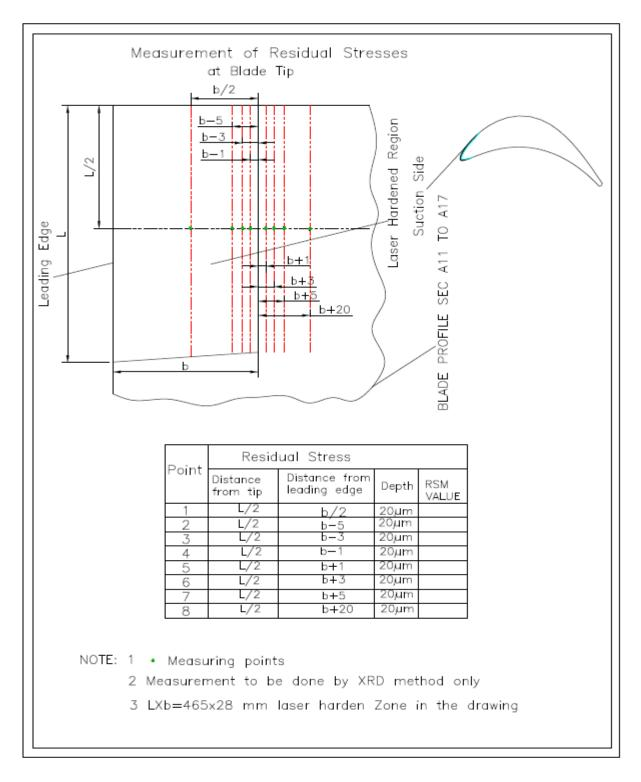


Figure D: Laser harden region and position / measuring points for residual stress measurement at Suction side of blade profile.

