41	64	2	(17
	7	17	31
	11	1	4 4

भारत हेवी इलेक्ट्रिकल्स लिमिटेड

(भारत सरकार का उपक्रम)

BHARAT HEAVY ELECTRICALS LIMITED

(A Govt. of India Undertaking)

Bidder shall comply the following points.

1.0	Technical Pre-qualification Criteria
а	The bidder should have Engineered, Tested, Supplied Hook up material package(Package consists of
	pipe, Pipe fittings, tube & tube fittings, valves as minimum items, of size below 1") as a single point responsibility within the period not exceeding Seven (7) years reckoned from bid submission date in any of the captive power plant applications / hydrocarbon industries like Refinery, Petrochemical and gas processing plants.
b	The bidder should have executed at least two (2) jobs in last 7 years for establishment of business
	continuity.

2.0	Following Documents / Information to be submitted in support of Technical Pre-						
	Qualification Criteria above						
а	Bidder shall provide the following documents in support of s.no. 1.0 (a) above						
	(1) Purchase Order details						
	(2) End user Approved drawings /documents/BOM (OR) any other document which provides						
	the above item details						
b	Bidder shall provide the following documents in support of s.no. 1.0 (b) above						
	(1) Purchase Order details						
	(2) LR copies / invoices						



HYDERABAD

Std.	/	Doc.	Nu	mb	er
ΡY	56	6670)		

Rev. No. 00

Sheet 1 of 15

Specification for Hookup material Package

1. SCOPE

This technical specification covers the Design, Engineering, Manufacturing, testing at vendor works, inspection by purchaser, packing and transportation to site of instrument Hookup materials like Seamless pipes/Tubes, compression fittings, erection materials, etc.

2. SCOPE of SUPPLY – As per Bill of Material [BOM] mentioned in this specification.

3. INSTRUCTIONS TO BIDDERS

- 3.1 Bidders are advised to contact BHEL for essential technical queries in writing within one week of issue of Enquiry. In the event of any conflict between these specifications, data sheets, related standards, codes etc. the vendor shall refer the matter to the purchaser for clarifications before bid submission and the decision of Purchaser shall be final & binding on Bidder, without any cost & delivery implications. In the event of conflict, most stringent requirements shall be followed in general.
- 3.2 Offers with incomplete information will not be considered for evaluation, and are likely to be rejected outright without any further interaction with the Bidder.
- 3.3 Any technical features [over & above BHEL enquiry specification requirements] proposed by Bidder will not be given preference for the purpose of evaluation.
- 3.4 Bidder shall submit the "Duly filled & Signed copy of Check list" compulsorily along with technical offer without which offer is liable for rejection without any further interaction with the Bidder

4. ORDER EXECUTION PHILOSOPHY

- 4.1 BOM listed in this specification along with their technical description, MOC, size, quantity and IBR requirement etc.
- 4.2 Vendor to consider all the material in their scope of supply. No deviation is acceptable.
- 4.3 Vendor shall supply all the material listed in BOM table in LOOSE in fully packed condition (As per packing specifications). Assembling/welding of BOM items is not in vendor scope.
- 4.4 However, vendor to ensure that end connection & thickness of each item matching to the item connected to it.
- 4.5 Vendor shall follow the latest version of referred standards

5. SUB VENDOR LIST :

Bidder shall supply the BOM as per enclosed vendor list(Annexure-1) only. No deviation is acceptable

Revisions:	Prepared By:	Checked By :	Approved :	Date :
Refer to record of revisions	المساحلة.	C.l.	K. Me Rober	
	Nahid	T Kamal Kumar	K. Anand Babu	02.11.2022

It must not be used directly or indirectly in any way detrimental to the interest of the company. The information on this document is the property of BHARAT HEAVY ELECTRICALS LIMITED,



HYDERABAD

Std. / Doc. Number **PY 56670**

Rev. No. 00

Sheet 2 of 15

6. CHECK LIST (To be filled by BIDDER and submitted along with Technical offer is compulsorily)

Vendor shall submit the following documents mandatorily as part of COMPLTE technical offer.

Enquiry No. / Date : Name of the Bidder : Project Name : Item Description :

S. No	Document	Bidder confirmation (Yes/No)	Remarks
1	Technical offer complies with the specifications and its associated annexures, pre-bid clarifications in Toto and there are no technical deviations. Signed and stamped copy of this specification along with annexures enclosed along with technical offer.		
2	In case of deviation, vendor to confirm that these are technically not feasible deviations and same are submitted in BHEL format . In case technically feasible deviations are proposed by the bidder and subsequently withdrawn, <u>no commercial implications can be</u> <u>claimed by the bidder</u>		
3	All items are manufactured conforming to latest version of material grade standard and manufacturing standard mentioned in this specifications		
4	Bidder to quote as per BHEL price format only. No other format is acceptable. Bidder to attach un-priced price bid format by indicating "QUOTED" against each item and submit with technical offer duly signed & stamped.		
5	For addition/reduction of quantity, unit rate quoted in the present offer shall be considered during ordering and shall be valid up to execution of the contract to the extent of + 10% and -30% of order Value.		
6	Bidder to agree that Bill of materials / list of equipment furnished in the offer is only for information; Vendor shall supply all the material to meet the performance, sizing & technical requirement as per specification & its Annexures, scope matrix etc.		

The information on this document is the property of BHARAT HEAVY ELECTRICALS LIMITED . It must not be used directly or indirectly in any way detrimental to the interest of the company.

(Bidder's Signature and stamp with date)



Std. / Doc. Number **PY 56670** Rev. No. 00

Sheet 3 of 15

Enquiry No.:

<u>ltem:</u>

Name of Bidder:

Offer Ref. No.:

Sl. No.	Clause no. & Spec. no.	Description as per Specification	Deviation taken	Nature of Deviation	Remarks

NOTES:

- 1. Technical offer of the bidder will be evaluated only on the basis of Deviation Schedule. Deviation Schedule constitutes this sheet (with these Notes) duly signed and stamped.
- 2. Deviations, if any, shall be clearly brought out only in this format. Deviations mentioned / taken elsewhere or in any other format will be ignored.
- 3. Additional sheets in the same format can be attached by the vendor, if necessary.
- 4. Nature of Deviations shall only be of Design / Manufacturing constraints and non-availability of items / components / makes in market.
- 5. No price implications shall be entertained for deviations withdrawn during the technical scrutiny. If any deviations are accepted by BHEL during technical scrutiny, then also there will be no price implication. Hence, in no case there will be consideration of Price implications.
- 6. Reasons for the deviations shall be specified in the Remarks column.
- 7. If there are no deviations from the specifications, bidder still has to submit the signed copy of this format by writing "NO Deviations" on this format.
- 8. If the "Deviation Schedule" is not submitted along with the offer, the bidder's offer is likely to be rejected without any further interaction with the bidder. Only the accepted deviations in conjunction with the original tender shall constitute the contract document for the award of job to the bidder

SIGNATURE OF THE BIDDER_____

NAME

DESIGNATION_____

COMPANY SEAL

DATE_____

t must not be used directly or indirectly in any way detrimental to the interest of the company. BHARAT HEAVY ELECTRICALS LIMITED The information on this document is the property of



Std. / Doc. Number **PY 56670**

00

Rev. No.

Sheet 4 of 15

7. TECHNICAL SPECIFICATIONs of HOOKUP Materials

7.1 SEAMLESS PIPEs / PIPE NIPPLEs

SEAIVI	SEAIVILESS PIPES / PIPE NIPPLES								
S.No.	Description	:	Requirement						
1.	Manufacturing standard	:	ASME B 36.10 - for CS & AS pipes ASME B 36.19 - for SS pipes						
2.	Material Grade standard	•	ASTM A 106 – For CS pipes ASTM A 335 – For AS pipes ASTM A 312 – For SS pipes						
3.	Shipping length without joints for pipes	:	6 meters						
4.	Dimensions	:	As per ENQUIRY & FABRICATION Drawings						

7.2 Concentric SWAGE NIPPLE

Description	:	Requirement			
Manufacturing standard	:	MSS SP-95			
Material Grade standard	:	ASTM A 105 – For CS fittings			
		ASTM A 182 – For AS & SS fittings			
End connections	:	Threading : ANSI B 2.1; Beveled ends: ASME B 16.25			
Dimensions	:	As per ENQUIRY & FABRICATION Drawings			
	Manufacturing standard Material Grade standard End connections	Manufacturing standard:Material Grade standard:End connections:			

2

7.3 PIPE FITTINGS [CONCENTRIC REDUCERS / TEE / FULL COUPLING / ELBOW / CAP]

S.No.	Description	:	Requirement
5.	Manufacturing standard	:	ANSI B 16.11 - for pr. class 3000lbs
			ANSI B 16.9 - for pr. class 6000lbs & 9000lbs
6.	Material Grade standard	:	ASTM A 105 – For CS fittings
			ASTM A 182 – For AS & SS fittings
7.	Threading	:	As per ANSI B 2.1
8.	Dimensions	:	As per ENQUIRY & FABRICATION Drawings

7.4 SYPHON:

/.4	STPHON:							
	S.No.	Description	:	Requirement				
	1.	Manufacturing standard	:	DIN 162825				
	2.	Material Grade standard	:	ASTM A 106 – For CS pipes				
				ASTM A 335 – For AS pipes				
				ASTM A 312 – For SS pipes				
	3.	Dimensions	:	As per ENQUIRY & FABRICATION Drawings				

7.5 CONDENSATE POT with drain / vent valves & nipples:

S.No.	Description	:	Requirement
1.	Manufacturing standard	:	ASME B 36.10 – for CS & AS pipes
			ANSI B 16.5 – For Caps
2.	Material Grade standard	:	ASTM A 106 – For CS pipes
			ASTM A 335 – For AS pipes
			ASTM A 312 – For SS pipes
3.	End connections	:	SW ends : ANSI B 16.11; Condensate Pot shall be made from seamless pipe,
			ellipsoidal pipe caps and couplings
4.	Dimensions	:	As per ENQUIRY & FABRICATION Drawings
4.	Dimensions	1:	As per ENQUIRY & FABRICATION Drawings

7.6 **ANCHOR BOLT** shall be made from Mild Steel material with Total Length =160mm; threaded length = 25mm; thread size = M10; Supply quantity: As per various schemes & enquiry.

7.7 U-BOLT

S.No.	Description	:	Requirement
1.	Material	:	IS 226 supply shall be in galvanized condition along with 4 nuts;
2.	Nuts	:	As per IS 1364 Pt. 6 & IS 4218 – 6H; Thread tolerances applicable after galvanization
3.	U-Bolt Size	:	As per BOM mentioned in various schemes
4.	Dimensions	:	As per FABRICATION Drawings

7.8 VERTICAL INSERT

٥.	VERTICAL INSERT							
	S.No.	No. Description		Requirement				
	1.	Application	:	Suitable for pressure class 3000				
	2.	Size, Body material & End connections	:	As per BOM mentioned in various schemes				
i.	i		i	S				

The information on this document is the property of BHARAT HEAVY ELECTRICALS LIMITED . It must not be used directly or indirectly in any way detrimental to the interest of the company.

-



Std. / Doc. Number **PY 56670**

00

Rev. No.

Sheet 5 of 15

7.9 SEAMLESS TUBEs

S.No.	Description	:	Requirement	
1.	Application	:	Seamless, hot finished or cold drawn tube of SS 316L material as per ASTM A 269 $\&$	
			ASTM A 213 (IBR service)	
2.	Tube Hardness	:	Up to 200HV & 90 HRB (As per ASTM A269)	
3.	Size	:	As per BOM mentioned in various schemes	
4.	Shipping Length	:	6 meters	

7.10 TUBE FITTINGs [Female Connector / Male connector / Tube union / Tube cap /Union TEE/ Manifolds]

S.No.	Description	:	Requirement
1.	Application	:	Shall be designed suitable for pressure class 6000PSIg
2.	End connections	:	As per FABRICATION Drawings
3.	Material	:	SS 316
4.	Dimensions	:	As per FABRICATION Drawings
5.	Others	•	 Back ferrule hardness shall be 90 (+5/-2) HR-B scale Front ferrule hardness shall be 95 (+/-5) HR-B scale Proof pressure test shall be carried out for 375 Kg/cm2 for at least one hour without any visible leakage. Minimum Hydraulic burst pressure of 600 kg/cm2 for a period of 5 minutes.

7.11 NEEDLE VALVE

S.No.	Description	:	Requirement
1.	Application	:	NEEDLE VALVE suitable for pressure class 6000lbs
2.	Max. working pressure & temp	:	40Kg/cm2(g) & 300 Deg C
3.	Туре	:	Integral Bonnet Bar stock valve
4.	Orifice Size	:	3.2 mm for ¼" valve ; 6.4 mm for ½" valve
5.	Material	:	SS 316

7.12 GLOBE VALVE

S.No.	Description	:	Requirement
1.	Manufacturing standard	:	BS 5352 – for pr. class 800, 1500 & 2500
2.	Material Grade standard	:	ASME: SA105 – For CS
			ASME: SA182 – For AS & SS
3.	End Connections	:	SW ends : ANSI B 16.11
			BW ends : ANSI B 16.25
4.	Body	:	Forged, Leakage class-IV
5.	Dimensions	:	As per applicable Standard

7.13 FLANGE

S.No.	Description	:	Requirement
1.	Manufacturing standard	:	ANSI B16.5 – for pr. class 800, 1500 & 2500
2.	Material Grade standard	:	ASME: SA105 – For CS
			ASME: SA182 – For AS & SS
3.	Edge Preparation	:	As per ANSI B16.5
4.	Body	:	Forged
5.	Dimensions	:	As per applicable Standard

7.14 GASKET, STUD, BOLTs & NUTs

S.No.	Description	:	Requirement
1.	Gasket Body	:	Non-Asbestos MSW (SS304) + Graphite
2.	Stud & Material		A193 Gr. B7
3.	Nuts Material		A194 Gr. 2H
4.	Dimensions	:	Suitable to applicable Flange Sizes

The information on this document is the property of BHARAT HEAVY ELECTRICALS LIMITED . It must not be used directly or indirectly in any way detrimental to the interest of the company.



Std. / Doc. Number **PY 56670** Rev. No. 00

Sheet 6 of 15

8. INSPECTION & TESTING

HOOKUP materials shall be subjected to inspection and testing at vendor works by BHEL/Third party Inspector (TPI). Test procedure shall include but not be limited to the following. All the tests being conducted shall be clearly brought out in the Quality Assurance Plan (QAP) by Vendor.

S. No	Test	For	Reference	Scope of inspection
1.	BOM Check	All items	As per P.O. quantity	100% Witness
2.	Visual check	All items	As per P.O. quantity	Witness for 5% qty of each size & type
3.	Dimensional checks	All items	As per fabrication drawings given in this specification	Witness for 5% qty of each size & type
4.	IBR test form IIIC	As per various schemes		100% Certificate review
5.	Thickness test	All items	As per applicable standard	5% Witness for each size & type
6.	PMI Test	SS & AS materials	As per applicable standard	100% certificate review & 5% random witness
7.	Hydraulic test	Manifolds, Condensate Chamber and Valve's body & seat	As per applicable standard	100% certificate review & 5% random witness
8.	Leakage test for seat	All Valves	As per applicable standard	100% certificate review
9.	Bend test	Tubes	As per IS-2329	100% certificate review
10.	Material test	All items (Chemical & Mechanical properties)	As per applicable standard	100% certificate review
11.	Radiography test	Weld joints of Condensate chamber	As per applicable standard	100% certificate review
12.	Liquid penetration test	At knuckle of Elbows, Reducers & neck portions of Tee	As per applicable standard	100% certificate review
13.	Magnetic Particle Test	All Fillet joints	As per applicable standard	100% certificate review
14.	Heat treatment	Forged items	As per applicable standard	100% certificate review
15.	Workmanship, finish, markings	All items	-	100%, witness
16.	Preservation & packing	All items	-	100% review
17.	Hardness	All Tube & Tube Fitting	As per applicable standard	100% review
18.	Proof pressure test	All Tube & Tube Fitting	As per applicable standard	Type test certificate review
19.	Minimum Hydraulic burst pressure	All Tube & Tube Fitting	As per applicable standard	Type test certificate review

9. DOCUMENTATION

9.1 Information to be included with offer

Vendor shall make the offer in detail, with respect to every item of the Purchaser's specifications. Any offer not conforming to this shall be summarily rejected.

- a) Duly filled & Signed copy of Check list (To be submitted compulsorily without fail)
- b) Deviation list, if any (as per "No deviation format" given in this specification). If there are no deviations, bidders shall submit
 "Deviation format" by mentioning deviations "Nil". (To be submitted compulsorily without fail)
- c) Unpriced price schedule (To be submitted compulsorily without fail)
- d) Copy of BHEL specification duly stamped & signed by vendor as a total compliance
- e) Bill of materials (only for information)
- 9.2 Documentation submission within 2 weeks of placement of LOI (for approval by BHEL and / or BHEL's customer in 4 sets)
 - a) Bill of material
 - b) Comprehensive Bill of material along with heat code/numbers
 - c) Comprehensive Quality Assurance plan.
 - d) Packing List (To be submitted compulsorily without fail)



Std. / Doc. N	lumber
PY 56670	
Rev. No.	00
Sheet 7 of 15	

Notes::

- a) All vendor documents of Hookup package and its sub-items shall be submitted to Customer / Consultant for approval during order execution (if applicable). Any comment furnished by Customer / Consultant / BHEL shall be taken care by vendor during ordering execution.
- b) Further BHEL will provide comments on vendor submitted document within 07 working days for revision & resubmission.
 Vendor shall follow up with BHEL for non-receipt of comments/approvals.
- c) Revised drawings / Documents shall be submitted by Bidder in 07 days of receipt of comments / observations from BHEL. BHEL shall revert within 7 days on receipt of these revised documents / drawings from vendor for approvals.
- d) All the approvals required for manufacturing shall be completed within 2 months from P.O to meet the P.O delivery schedule. Accordingly vendor shall ensure the submission of approval category documents (which are required for manufacturing) and obtain their approvals.
- e) Vendor shall obtain final approvals on all technical + quality aspect documents before inspection dates.
- f) It is vendor's responsibility to obtain approvals from BHEL as earliest as possible to meet PO delivery schedules. Accordingly vendor to plan and execute the supplies in time.
- 9.3 Documents to be submitted during final shop testing & before equipment dispatch. (10 sets + 2 CD ROM)

(Note: 2 sets to be included with item dispatch and balance to BHEL purchase department and submission of these documents is commercially linked)

- a) All documents approved by BHEL.
- b) Material test certificates. In case of pipes made from plates, Test certificates as per pipe standard ANSI B36.10 shall be submitted with plate material
- c) Inspection report
- d) Guarantee and all test certificates

10. MARKING

10.1 Each packing shall be marked as (Font Size: as visible with naked eye)

- a) Size,
- c) Material of Construction,
- e) Heat number/code,

b) Pressure class,d) End Connections,f) Material code.

10.2 Each Item shall be marked with following details (Font size:8MM)

- 1) Position No (as per various schemes)
- 2) Item Name, Material of construction, Size, End connection, pressure class
- 3) BHEL PO Number,
- If space is constraint on the item to be marked, vendor shall provide additional tag plate wired to each item.

11. PACKING

- 11.1 Before packing of the material all the tube, tube fittings, Pipe and pipe fitting material shall be dried, cleaned, and entire surface shall be well covered with good quality rust preventive material that will become fluid and run off at 65 Deg C. Pipe threads shall be protected with suitable grease. Openings of the supplied material shall be covered with plastic make dummy plugs to avoid any entry of foreign material.
- 11.2 BOM listed in each scheme shall be packed material code wise on ONE packing wooden box except pipes/tubes.
- 11.3 Packing of pipes / tubes shall be as per vendor practice and shall be provided with end caps to avoid any entry of foreign material.
- 11.4 Material shall be packed properly to protect from mechanical damage during transportation and storage for long time. The packing shall be in accomplished with acceptable commercial practices for domestic applications.
- 11.5 However, for foreign shipments packing shall be Sea-worthy or Air-Transportation packing shall be done as per latest revision of AA0490004 and type of packing applicable for Hookup materials is "CQ". This specification shall be obtained by vendor on request.

The information on this document is the property of BHARAT HEAVY ELECTRICALS LIMITED . It must not be used directly or indirectly in any way detrimental to the interest of the company.



Std. / Doc. N	umber
PY 56670	
Rev. No.	00
Sheet 8 of 15	

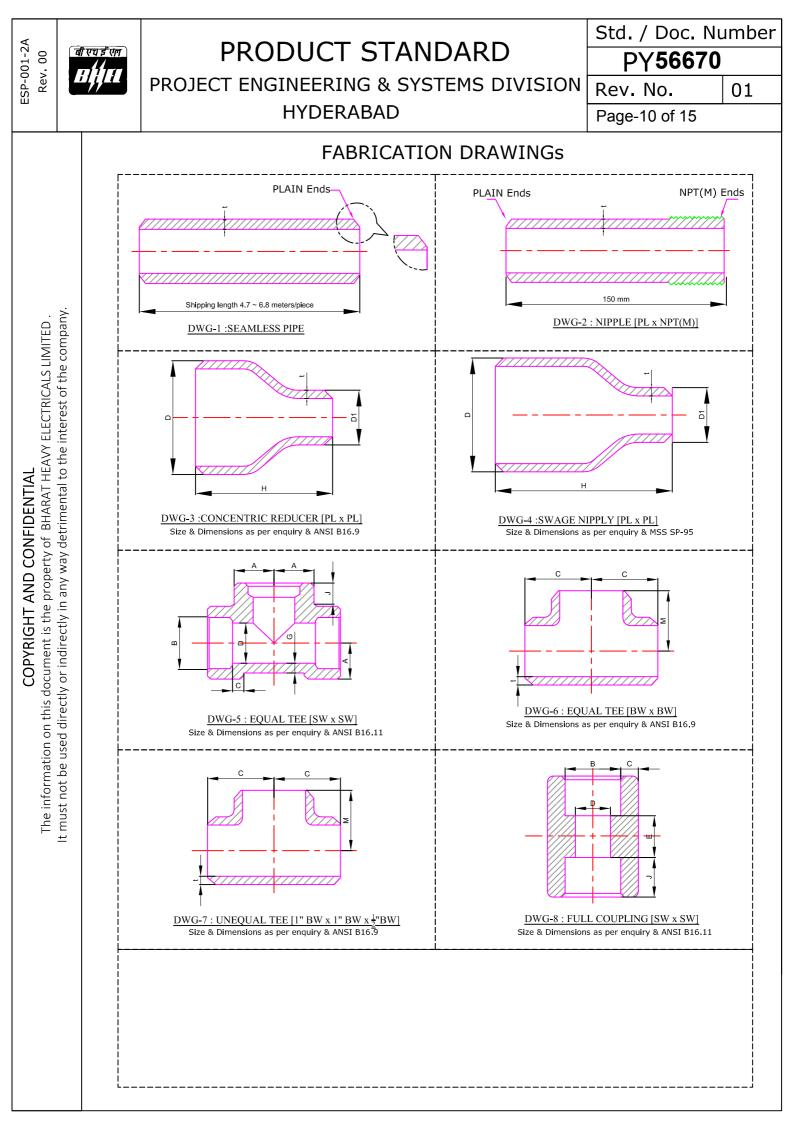
- 11.6 All items shall be marked (stamped/etched) in accordance with the applicable code/standard/specification. In addition, the item code, if available, shall also be marked.
- 11.7 For ease of identification, the color of painted strip shall be as per enclosed STANDARD SPECIFICATION No. 6-82-0003 Rev.2(Annexure-2).
- 11.8 Part number/Dispatch link-up of all the equipment's/items supplied and also their co-relation with system/drawing/approved BOQ.
- 11.9 Paint or ink for marking shall not contain any harmful metal or metal salts which can cause corrosive attack either ordinarily or in service. Special items/smaller items shall have attached corrosion resistant tag providing salient features.
- 11.10 The equipment shall be transported to site by the vendor in fully assembled condition. However, in case some components are liable to be damaged during transit, the same shall be dismantled and supplied separately, to be reassembled at site the vendor. Assembly of the item supplied loose at site and repairing of any item damaged during transport shall be in the vendor's scope. The vendor shall send each consignment to site with a detailed packing list.
- 11.11 All the equipment shall be divided into several sections for protection and ease of handling during transportation. The equipment shall be properly packed for transportation by ship/rail or trailer. The equipment shall be wrapped in polythene sheets before being placed in crates/cases to prevent damage to the finish. Crates/cases shall have skid bottom for handling.
- 11.12 Special notations such as 'Fragile', 'This side up', 'Center of gravity', 'Weight', 'Owner's particulars', 'PO Nos.' etc. shall be clearly marked on the package together with other details as per purchaser order.
- 11.13 The equipment/items may be stored outdoors for long periods before installation. The packing shall be completely suitable for outdoor storage in areas with heavy rains/high ambient temperature, unless otherwise agreed.
- 11.14 The following minimum packing procedures shall be followed:
 - a) All items shall be dry, clean and free from moisture, dirt and loose foreign material of all kinds.
 - b) All items shall be protected from rust, corrosion, and mechanical damage during transportation and handling.
 - c) Each variety and size of item shall be supplied in separate packaging marked with the purchase order no., item code (if available), and the salient specifications.
 - d) All electrical, instrumentation etc., shall be properly packed to prevent damage during transport, storage, handling at site.
 - e) All the items which the Bidders considered liable to be damaged during shipment or storage, shall be packaged for separate shipment. If instruments are removed from the panel, they and their connection shall be suitably tagged to ensure simple re installation at the job site. Each instrument shall be sealed in plastic bags containing moisture absorbing dessicants.
 - f) It shall be bidder's sole responsibility to protect all the material during period of dispatch, storage and erection against corrosion, incidental damage due to vermin, sunlight, rain, high temperature, humid atmosphere, rough handling in transit and including delays in transit.
 - g) Mandatory Spare parts shall be packaged separately and clearly marked as 'Mandatory Spares'.
 - h) Commissioning spares, Tools & tackles to be packed separately & suitably tagged.
- 11.15 If mandatory spare items are ordered, same shall be sent in pre-decided lots in containers /secure wooden boxes distinctly marked in GREEN color with boldly written "S "mark on each face of the containers /secure wooden boxes
- 11.16 Loose vendor items sent by vendor to sites shall be quantified/numbered/tagged and not merely mentioned as ONE lot of loose items.

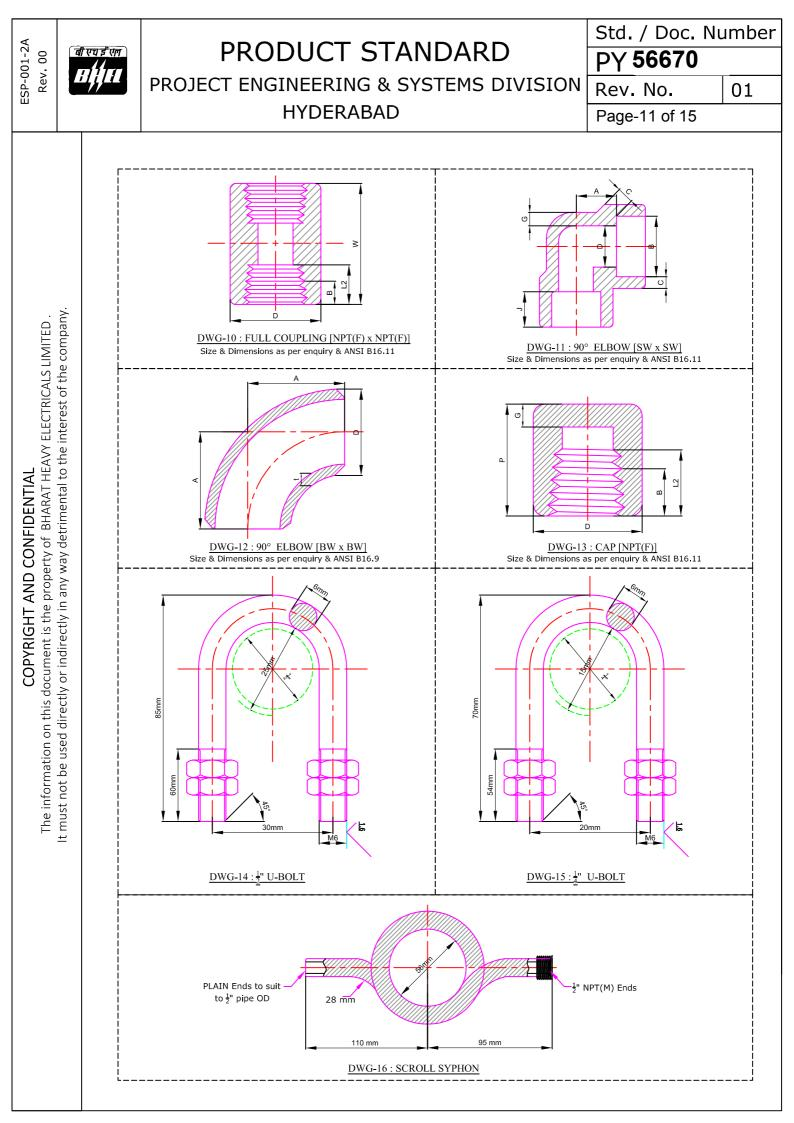
12. GUARANTEE

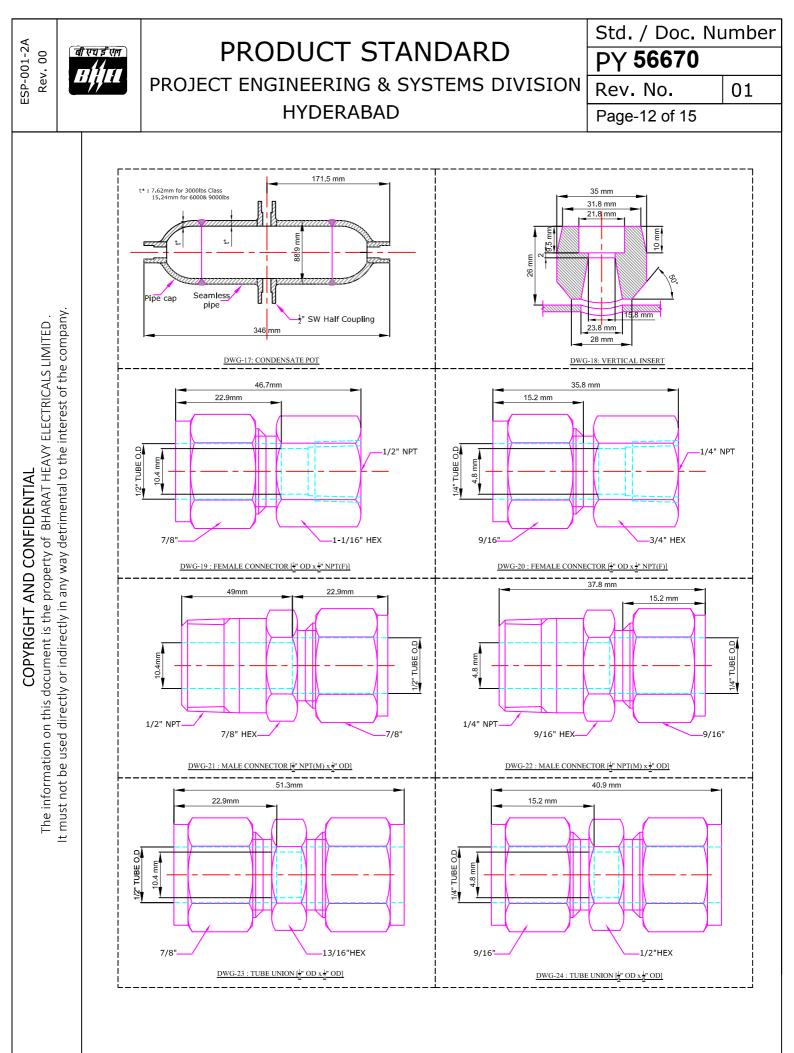
- 12.1 Guarantee certificate shall furnish a guarantee certificate stating that the fittings supplied shall be suitable for use at the relevant pressure temperature ratings. The guarantee shall be valid for a minimum period of 24 months from the date of supply or 18 months from the date of commissioning whichever is earlier.
- 12.2 In case of any defect in the material during manufacturing process, transportation activities, vendor is sole responsible for the replacement with in a period of 3 weeks from the supply/identified as defective.

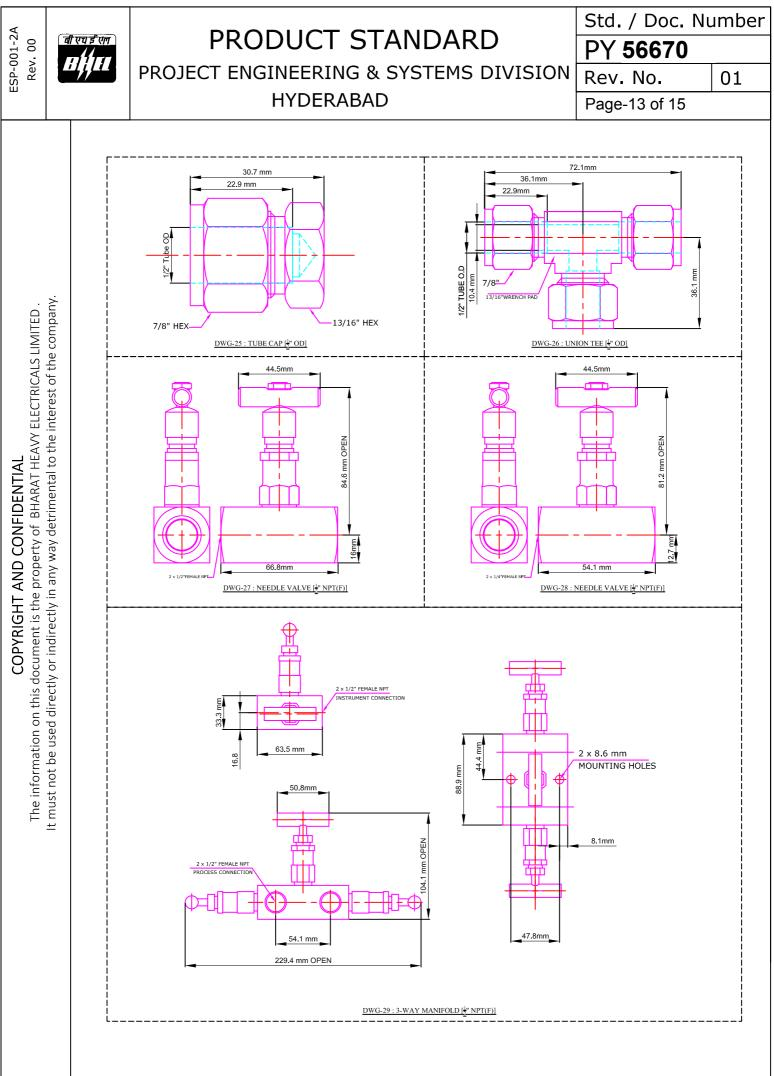
The information on this document is the property of BHARAT HEAVY ELECTRICALS LIMITED . It must not be used directly or indirectly in any way detrimental to the interest of the company.

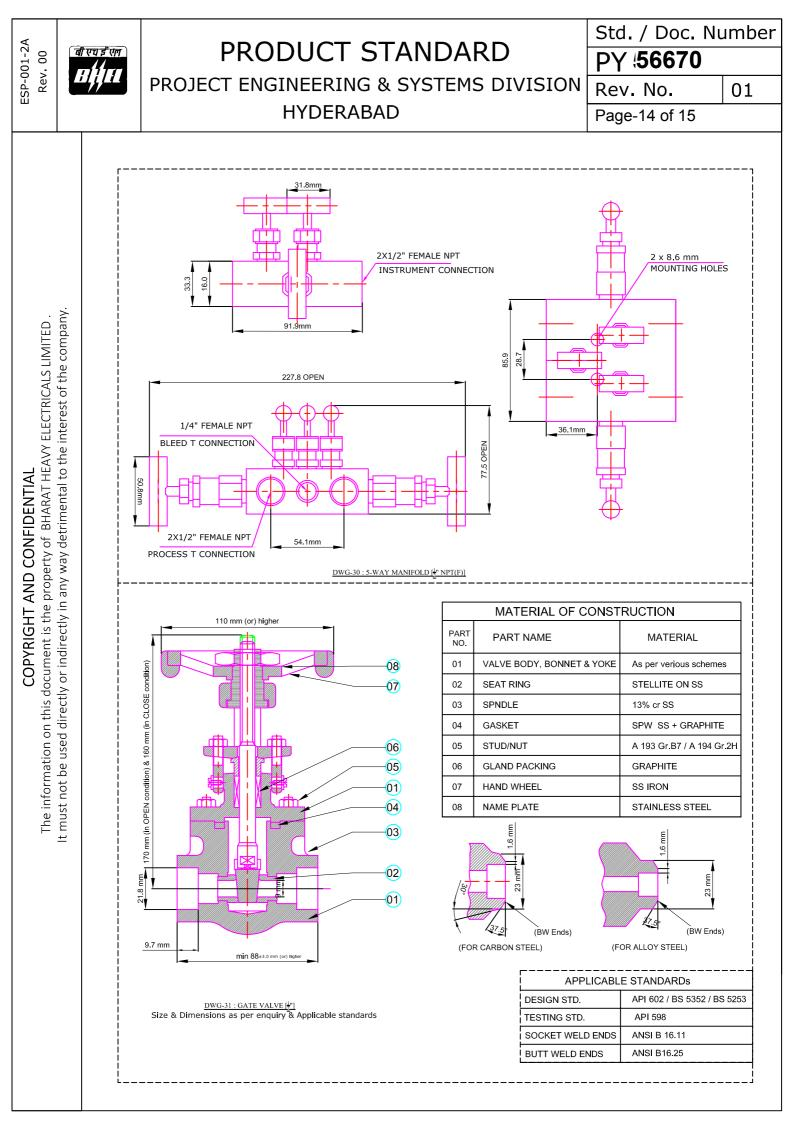
Ā	बी एच ई एल		PRODUCT STAND					Page 9 of 15			
0100.	mha		ROJECT ENGINEERING & SY								PY56670
ESP-0 Rev		F	HYDERABAD							Rev-	00
TABL	E - 1 : BOM & Price for	nat									
S.No.	ltem	мос	Size	IBR	Swagelok/ Parker	QTY	Units	Unit Price	Total Price	Vendor List	Remarks
1	Gate Valve	A182 GR.F22	1/2" SW,#800	Yes	No	20	No.s			As per enclosed EIL list	
2	Globe Valve	A182 GR.F22	1/2" SW,#800	Yes	No	20	No.s			As per enclosed EIL list	
3	Condensate pot	A 335 GR P91	3/4" BW,sch160	Yes	No	20	No.s			BHEL PMD Approved Vendor	
4	Flange Adaptor for Diff. Pr. Transmitter(DPT)	SS304	Suitable to supplied DPT,Make & model shall be shared during after PO placement.	Yes	No	35	No.s			As per enclosed EIL list	
							То	tal Supply Price ::			
1.Any	v repeat order/Ammendm	nent of order as per BH	EL policies. Observations / Objection	ns, if any,	of the Biddei	r, to the	"Unit Price	Fixing Factor" shall	be brought to the n	otice of BHEL, during Pre-Bid Stage.	
NO O	bservations / Objections	shall be enterained aft	er the Techno-Commercial Bid is op	ened.							
2.Bide	der to indicate "Quoted" i	in the column "Unit Pri	ce & Total Price" as a confirmation	of their bi	d to the resp	ective i	tem.Duly si	gned & stamped un-	priced price schedu	le format shall be submitted by vendor	in the
techn	ical offer as a token of co	ncurrence that price s	chedule would be submitted in this	format. A	ny tampering	g / mod	ification / a	dditions, etc. are NC	T allowed and is lia	ble for rejection of the offer.	
	ders shall be evaluated or										
4.For	addition/reduction of qu	antity, unit rate quoted	d in the present offer shall be consid	dered dur	ing ordering	and sha	ll be valid ι	up to execution of th	e contract to the ex	tent of +10% and -30% of order Value. T	hese
would	d include the cost up to e	ngineering, installation	of the item, wiring up in the panel	and seam	less integrati	ion with	main syste	em at works/site wit	hout any cost implic	ations. All accessories required for this p	purpose
shall I	be included in the price q	uoted.									













PRODUCT STANDARD **PROJECT ENGINEERING & SYSTEMS DIVISION** HYDERABAD

Std. / Doc. Number

00

Rev. No.

PY 56670

Sheet 15 of 15

			RECORD OF REVISION	S	
	Rev. No.	Date	Revision Details	Revised By	Approved By
	00	02.11.22	Original issue		K. Anand Babu
ITED, npany.					
The information on this document is the property of BHARAT HEAVY ELECTRICALS LIMITED, it must not be used directly or indirectly in any way detrimental to the interest of the company.					
IEAVY ELEC o the intere					
BHARAT H trimental t					
roperty of ny way de					
int is the p irectly in a					
nis documer ectly or indi					
ation on th e used dire					
he inform nust not b					
T T					



Item Co	de: 15ED Description : INSTR	RUMENT VA	ALVES& MANIFOLDS
Supplier Code	Supplier Name		Description
Approve	ed Suppliers		·
A710	ANDERSON GREENWOOD CROSBY		
A345	ARYA CRAFTS & ENGINEERING PVT LTD		
A240	ASTEC VALVES & FITTINGS PVT. LTD.		
A701	AUTOCLAVE ENGINERS FLUID COMPONENTS		
B213	BAUMER TECHNOLOGIES INDIA PVT.LTD(W058)		
C015	CHEMTROLS INDUSTRIES LTD		
C714	CIRCOR INSTR. TECHNOLOGIES INC- FORM.H608		
C220	COMFIT & VALVES PVT. LTD.		
E104	EXCEL HYDRO PNEUMATICS PVT LTD		
E008	EXCELSIOR ENGG. WORKS		
F146	FLUID CONTROLS PVT LTD		
M010	MICRO PRECISION PRODUCTS PVT LTD		
P307	PANAM ENGINEERS		
P671	PARKER HANNIFIN CORPORATION		
P240	PRECISION ENGINEERING INDUSTRIES		
P303	PRIME ENGINEERS		
\$773	SWAGELOK CO.	Rev 4	
27414	SWAGELOK COMPANY,		
27409	SWAGELOK LIMITED,		
S303	SWASTIK ENGINEERING WORKS		
T761	TK FUJIKIN CORPORATION		
3630	WESMEC ENGINEERING PVT LTD	<mark>rev 4</mark>	



Item Co	de: 50AD Description : VALVE	GATE FORGED	
Supplier Code	Supplier Name	Description	
Approve	ed Suppliers		
B690	BFE SRL		
B015	BHEL (TRICHY)		
B725	BOTELI VALVE GROUP CO.		
D679	DOUGLAS CHERO SPA		
G186	GM ENGINEERING PVT. LTD.		
I125	INTERVALVE POONAWALLA LIMITED		
K088	KSB PUMPS LTD (COIMBATTORE)		
L001	L & T VALVES LIMITED		
M227	MH VALVES PVT LTD.		
N016	NITON VALVE INDUSTRIES PRIVATE LTD .		
0035	OSWAL INDUSTRIES LTD		
\$360/ 3636	STEEL STRONG VALVES INDIA PVT LTD	REV 4	
3593	VELAN VALVES INDIA PVT LTD		
W092	WEIR BDK VALVES-A UNIT OF WEIR INDIA PVT		

1

e



s In

11

Page 630 of 802



Item Co	de: 50BD Description : VALVE	E GLOBE FORGED
Supplier Code	Supplier Name	Description
Approve	ed Suppliers	
B690	BFE SRL	
B015	BHEL (TRICHY)	
B725	BOTELI VALVE GROUP CO.	
D679	DOUGLAS CHERO SPA	
F636A	FLOWSERVE PTE (MFR. EDWARD)	
G186	GM ENGINEERING PVT. LTD.	
I125	INTERVALVE POONAWALLA LIMITED	
K088	KSB PUMPS LTD (COIMBATTORE)	
L001	L & T VALVES LIMITED	
N016	NITON VALVE INDUSTRIES PRIVATE LTD .	
0035	OSWAL INDUSTRIES LTD	
\$360/ 3636	STEEL STRONG VALVES INDIA PVT LTD	REV 4
3593	VELAN VALVES INDIA PVT LTD	
W092	WEIR BDK VALVES-A UNIT OF WEIR INDIA PVT	

n

e

er

s In

11

Page 638 of 802

ANNEXURE-2 of PY56670

NOTE: Vendor to follow the quality requirement for Valves & other items of BOM as per this document.

MATERIAL INSPECTION s & Pipe Fittings educers b) Pipes c) Elbows d) Pipe Nipples asket f) Syphon ondensate Pot h) Coupling ual Tee j) Cap k) U-Bolts I) Anchor bolts in Equal Tee n) Pipe Clamp istners p) Stud with 2 Nuts anges AM HOOICUP math es AS AN STCOCPY ate Valves b) Globe Valves	c) IPR (WHERE EVER APPLICABLE)	B PACKAGES Class Major	Types of Check	Quantum of Check		.12.2018 6309 REV:00 Acceptance Norms	Format of Records	• D		Agen	cy V	REV : 00 DATE : 26.12.2018 Page 1 OF 3 Remarks
MATERIAL INSPECTION s & Pipe Fittings educers b) Pipes c) Elbows d) Pipe Nipples asket f) Syphon ondensate Pot h) Coupling ual Tee j) Cap k) U-Bolts I) Anchor bolts in Equal Tee n) Pipe Clamp istners p) Stud with 2 Nuts anges AM HOOICUP math es AS AN STCOCPY ate Valves b) Globe Valves	PRODUCT : HOOK UP Characteristics a) Chemical Analysis b) Mechanical Properties c) IBR (WHERE EVER APPLICABLE)	Class	Types of Check		BHEL SPEC : PYS Reference	6309 REV:00 Acceptance		• D		-	-	Page 1 OF 3
MATERIAL INSPECTION s & Pipe Fittings educers b) Pipes c) Elbows d) Pipe Nipples asket f) Syphon ondensate Pot h) Coupling ual Tee j) Cap k) U-Bolts I) Anchor bolts in Equal Tee n) Pipe Clamp istners p) Stud with 2 Nuts anges AM HOOICUP math es AS AN STCOCPY ate Valves b) Globe Valves	Characteristics a) Chemical Analysis b) Mechanical Properties c) IBR (WHERE EVER APPLICABLE)	Class	Types of Check		Reference	Acceptance		• D		-	-	Remarks
MATERIAL INSPECTION s & Pipe Fittings educers b) Pipes c) Elbows d) Pipe Nipples asket f) Syphon ondensate Pot h) Coupling ual Tee j) Cap k) U-Bolts I) Anchor bolts in Equal Tee n) Pipe Clamp istners p) Stud with 2 Nuts anges AM HOOICUP math es AS AN STCOCPY ate Valves b) Globe Valves	a) Chemical Analysis b) Mechanical Properties c) IBR (WHERE EVER APPLICABLE)	Major						• D		-	-	Remarks
educers b) Pipes c) Elbows d) Pipe Nipples asket f) Syphon ondensate Pot h) Coupling jual Tee j) Cap k) U-Bolts I) Anchor bolts in Equal Tee n) Pipe Clamp istners p) Stud with 2 Nuts anges AM HOOICUP muth es AS AN STCOCPY ate Valves b) Globe Valves	b) Mechanical Properties c) IBR (WHERE EVER APPLICABLE)	1	Chaminal & Market and									
educers b) Pipes c) Elbows d) Pipe Nipples asket f) Syphon andensate Pot h) Coupling jual Tee j) Cap k) U-Bolts I) Anchor bolts in Equal Tee n) Pipe Clamp astners p) Stud with 2 Nuts anges AM HOOICUP math es AS AN SPCCCPY ate Valves b) Globe Valves	b) Mechanical Properties c) IBR (WHERE EVER APPLICABLE)	1	Chaminal 8 Marchania					_				
asket f) Syphon ondensate Pot h) Coupling qual Tee j) Cap k) U-Bolts I) Anchor bolts in Equal Tee n) Pipe Clamp istners p) Stud with 2 Nuts anges AU HOOICUP motor es AS MOSTCOCPY ate Valves b) Globe Valves	b) Mechanical Properties c) IBR (WHERE EVER APPLICABLE)	1	Chaminal & Marchard									
aual Tee I) Cap K) U-Bolts I) Anchor bolts In Equal Tee n) Pipe Clamp Instners p) Stud with 2 Nuts anges AM HOOICUP motor es ASKINSTCOCPY ate Valves b) Globe Valves	c) IPR (WHERE EVER APPLICABLE)	1	Chominal & Markenster									
anges SAM HOOICUP modes es ASKAT SPECACPY ate Valves b) Globe Valves			Chemical & Mechanical	One per lot/batch/ Heat	As Per Technical PY56309 REV:00 / A Relevent Standard	s Per Component	Test Report/ Lab Report	v	2	-	1	
es ASKAT SPECK (Y ate Valves b) Globe Valves		6 309 K · 0 C X · 7 remical Analysis echanical Properties R (Where ever applicable) remical Analysis One per As Per Technical Specification Profiles of the sever applicable remical Analysis One per As Per Technical Specification Profiles of the sever applicable		- Theat	Helevent Standard	tor components						
	56509 K.O) C										1	
a) Gate Valves b) Globe Valves C) Ball Valves	a) Chemical Analysis		or Chemical. Mechanical	One per	Ar Par Tashniasi Engelfication						T	
	b) Mechanical Properties	Major					Test Report/	v	2		1	
	c) IBR (Where ever applicable)			Heat	Relevent Standard	for Components	Lab Report					
and Swage Nipples	a) Chemical Analysis		Chemical & Mechanical	lot/batch/	As Per Technical Specification : PY56309 REV:00 / As Per Component							
	b) Mechanical Properties	Major					Test Report/ √		2	. 1	1	
	c)Bend Test			Heat	Relevent Standard	for Components	Lao Report					
Fittings											1	27
1	a) Chemical Analysis				As Day Task start	· · · · ·						
a) Female Connector , Male Connector , Tube Union	b) Mechanical Properties	Major	Chemical. Mechanical & Hardness	One per	PV56309 REV/00 / As Pas Component		COC / Test v		2	-	1	
	c)Hardness Test			logoatenynear	Relevent Standard	Report						
anifold Valve	a) Chemical Analysis	Maior	Chemical & Mechanical	One per			Test Report/					
t	b) Mechanical Properties	Major Major Major		lot/batch/Heat			Lab Report	V	2	•	1	
FORM, W: WITNESS, V: VERIFICATION. IND	ICATE 1		PREPAR	ED BY :		API	PROVED BY :		-			APPROVED BY :
DR BHEL NOMINATED INSPECTION AGENCY) E AGAINST EACH COMPONENT	& 2 FOR VENDOR/SUB VENDOR		VENDOR'S SIGN	ATURE & STAMP		BHFL. OA S	IGNATURE & ST				CUS	STOMER SIGNATURE & STAMP
						AL AL A	and the			A	PY	Provid
F IC	ittings ittings ifold Valve CORM, W: WITNESS, V: VERIFICATION. INC BHEL NOMINATED INSPECTION AGENCY) AGAINST EACH COMPONENT UNDER P, W & V COLUMNS. * FOR ITEMS	a) Chemical Analysis b) Mechanical Properties c)Bend Test ilttings ale Connector , Male Connector , Tube ale Connector , Male Connector , Tube b) Mechanical Properties c)Hardness Test d) Chemical Analysis b) Mechanical Properties c)Hardness Test d) Chemical Analysis b) Mechanical Properties c)RM, W: WITNESS, V: VERIFICATION. INDICATE 1 R BHEL NOMINATED INSPECTION AGENCY) & 2 FOR VENDOR/SUB VENDOR	a) Chemical Analysis Major b) Mechanical Properties Major c)Bend Test Major ittings a) Chemical Analysis ale Connector , Male Connector , Tube a) Chemical Analysis b) Mechanical Properties Major c)Hardness Test b) Mechanical Properties aifold Valve a) Chemical Analysis Major b) Mechanical Properties Major c)Hardness Test b) Mechanical Properties aifold Valve b) Mechanical Properties Major c)Benkinkarted INSPECTION AGENCY) & 2 FOR VENDOR/SUB VENDOR Major GASAINST EACH COMPONENT Subject Column 'D',	a) Chemical Analysis b) Mechanical Properties c)Bend Test ittings a) Chemical Analysis b) Mechanical Properties b) Mechanical Properties b) Mechanical Properties c)Hardness Test itfold Valve a) Chemical Analysis b) Mechanical Properties c)Hardness Test b) Mechanical Properties b) Mechanical Properties b) Mechanical Properties b) Mechanical Properties b) Mechanical Properties b) Mechanical Properties b) Mechanical Properties c)Hardness Major Chemical & Mechanical Major Chemical & Mechanical Major Chemical & Mechanical Major Chemical & Mechanical PREPAF VENDOR'S SIGN/	a) Chemical Analysis b) Mechanical Properties c)Bend Test iIttings a) Chemical Analysis b) Mechanical Properties b) Mechanical Properties b) Mechanical Properties b) Mechanical Properties c)Hardness Test a) Chemical Analysis b) Mechanical Properties c)Hardness Test b) Mechanical Properties b) Mechanical Properties c) Major Chemical & Mechanical Major Chemical & Mechanical & One per lot/batch/Heat DORE PY WWITNESS, V: VERIFICATION. INDICATE 1 R BHEL NOMINATED INSPECTION AGENCY) & 2 FOR VENDOR/SUB VENDOR GAVINTE FACH COMPONENT UNDER P, W & V COLUMINS. * FOR ITEMS MARKED (TICK) IN COLUMN 'D',	a) Chemical Analysis b) Mechanical Properties c)Bend Test a) Chemical Analysis b) Mechanical Properties b) Mechanical Properties b) Mechanical Properties b) Mechanical Properties c)Hardness Test c)Hardness Test b) Mechanical Properties b) Mechanical Properties c)Hardness Test b) Mechanical Properties b) Mechanical Properties c)Hardness Test b) Mechanical Properties c)Hardness Test c)Hardness Test c)Hardness Test b) Mechanical Properties c)Hardness Test c)Hardness Test c)H	a) Chemical Analysis As Per Technical Specification : b) Mechanical Properties Major Chemical & Mechanical One per lot/batch/Heat As Per Technical Specification : ittings	a) Chemical Analysis a) Chemical Analysis Major One per lot/batch/ Heat As Per Technical Specification : PY56309 REV:00 / As Per Components Test Report/ Lab Report iittings a) Chemical Analysis Major Chemical Mechanical One per lot/batch/ Heat As Per Technical Specification : PY56309 REV:00 / As Per Components Test Report/ Lab Report iittings a) Chemical Analysis Major Chemical. Mechanical & Hardness One per lot/batch/Heat As Per Technical Specification : PY56309 REV:00 / As Per Components COC / Test Report a) Chemical Analysis Major Chemical Mechanical & Hardness One per lot/batch/Heat As Per Technical Specification : PY56309 REV:00 / As Per Components COC / Test Report a) Chemical Analysis Major Chemical & Mechanical & Hardness One per lot/batch/Heat As Per Technical Specification : PY56309 REV:00 / As Per Components COC / Test Report a) Chemical Analysis Major Major Chemical & Mechanical One per lot/batch/Heat As Per Technical Specification : PY56309 REV:00 / As Per Components Test Report/ Lab Report DRM, W: WITNESS, V: VERIFICATION. INDICATE 1 Major Chemical & Mechanical One per lot/Batch/Heat As Per Technical Specification : PY56309 REV:00 / As Per Components Test Report/ Lab Report	a) Chemical Analysis a) Chemical Analysis Major Chemical & Mechanical One per lot/batch/ Heat As Per Technical Specification : PY55309 REV:00 / As Per Component Relevent Standard for Components Test Report/ Lab Report v ittings a) Chemical Analysis Major Chemical Mechanical & Major One per lot/batch/ Heat As Per Technical Specification : PY56309 REV:00 / As Per Component Relevent Standard for Component Relevent Standard for Component COC / Test Report v iitings a) Chemical Analysis Major Chemical. Mechanical & Hardness One per lot/batch/Heat As Per Technical Specification : PY56309 REV:00 / As Per Component Relevent Standard for Components COC / Test Report v iifold Valve a) Chemical Analysis Major Chemical & Mechanical & Major One per lot/batch/Heat As Per Technical Specification : PY56309 REV:00 / As Per Component Relevent Standard for Components Test Report/ Lab Report v DRM, W: WITNESS, V: VERIFICATION. INDICATE 1 R BHEL NOMINATED INSPECTION AGENCY & 2 FOR VENDOR/SUB VENDOR SUNDER P, W & V COLUMNS. * FOR ITEMS MARKED (TICK) IN COLUMN 'D', PREPARED BY : APPROVED BY : APPROVED BY :	a) Chemical Analysis a) Chemical Analysis Major One per lot/batch/ Heat One per lot/batch/ Heat As Per Technical Specification : PY55309 REV:00 / As Per Components Test Report/ Lab Report V 2 ittings a) Chemical Analysis Major Chemical Mechanical One per lot/batch/ Heat As Per Technical Specification : PY55309 REV:00 / As Per Components Test Report/ Lab Report V 2 ittings b) Mechanical Properties Major Chemical. Mechanical & Hardness One per lot/batch/Heat As Per Technical Specification : PY56309 REV:00 / As Per Components COC / Test Report V 2 a) Chemical Analysis Major Major Chemical & Mechanical & Hardness One per lot/batch/Heat As Per Technical Specification : PY56309 REV:00 / As Per Component Relevent Standard for Components V 2 a) Chemical Analysis Major Major Chemical & Mechanical & Hardness One per lot/batch/Heat As Per Technical Specification : PY56309 REV:00 / As Per Components Relevent Standard for Components V 2 DRM, W: WITINESS, V: VERIFICATION. INDICATE 1 Major Major PREPARED BY : APPROVED BY : PREPROVED BY : R BHEL NOMINATED INSPECTION AGENCY & 2 FOR VENDOR/SUB VENDOR VENDOR'S SIGNATURE & STAMP RHFL O	a) Chemical Analysis a) Chemical Analysis Major One per lot/batch/ Heat As Per Technical Specification : PY5S309 REV:00 / As Per Component Relevent Standard for Components Test Report/ Lab Report v 2 iittings a) Chemical Analysis Major Chemical. Mechanical & Major One per lot/batch/ Heat As Per Technical Specification : PY5S309 REV:00 / As Per Component Relevent Standard for Components V 2 2 iittings b) Mechanical Properties Major Chemical. Mechanical & Hardness One per lot/batch/Heat As Per Technical Specification : PY56309 REV:00 / As Per Component Relevent Standard for Components V 2 2 2 iifold Valve a) Chemical Analysis Major Chemical & Mechanical & Hardness One per lot/batch/Heat As Per Technical Specification : PY56309 REV:00 / As Per Component Relevent Standard for Components V 2 2 iifold Valve a) Chemical Analysis Major Chemical & Mechanical One per lot/batch/Heat As Per Technical Specification : PY56309 REV:00 / As Per Component Relevent Standard for Components V 2 2 DRM, W: WITNESS, V: VERIFICATION. INDICATE 1 R BHEL NOMINATED INSPECTION AGENCY & VERDOR/SUB VENDOR SGAINST EACH COMPONENT PREPARED BY : APPROVED BY : P VENDOR'S SIGNATURE & S	a) Chemical Analysis a) Chemical Properties Major Chemical & Mechanical One per Idt/batch/ Heat As Per Technical Specification: PYS6309 REV:00 / AS Per Component Relevent Standard for Components Test Report/ Lab Report V 2 1 ittings a) Chemical Analysis b) Mechanical Properties Major Chemical & Mechanical & Interview One per Idt/batch/ Hardness As Per Technical Specification: PYS6309 REV:00 / AS Per Component Relevent Standard for Components V 2 1 itfod Valve a) Chemical Analysis Major Chemical & Mechanical Major One per Idt/batch/Heat As Per Technical Specification: PYS6309 REV:00 / AS Per Components COC / Test Report V 2 1 itfod Valve a) Chemical Analysis Major Chemical & Mechanical One per Idt/batch/Heat As Per Technical Specification: PYS6309 REV:00 / AS Per Components COC / Test Report V 2 1 of Marines major Chemical & Mechanical One per Idt/batch/Heat One per Idt/batch/Heat As Per Technical Specification: PYS6309 REV:00 / AS Per Components Report V 2 1 of Marines Major Chemical & Mechanical One per Idt/batch/Heat One per Idt/batch/Heat As Per Technical Specification: PYS63

$ \begin{array}{c c c c c } & \begin{tabular}{ c c c c c } & \begin{tabular}{ c c } & \begin{tabular}{ c c } & $	Format of Records	* E	P	w	-	v 1 1	QAP NO : UEEPL/PED/QAP/3; REV : 00 DATE : 26.12.2018 Page 2 OF 3 Remarks
PROJECT : HPCL, Vizag PROJECT : HPCL, Vizag PROJECT : HPCL, Vizag PROJUCT : HOOK UP PACKAGES BHEL SPEC : PY56309 REV:00 SI. No Components Characteristics Class Types of Check Quantum of Check Reference Documents Acceptance Norms 2.00 IN-PROCESS INSPECTION IN-PROCESS INSPECTION a) Dimensional As Per Technical Specification :: PY56309 REV:00 / As Per Component (Hydro Test Measurement 100% As Per Technical Specification :: PY56309 REV:00 / As Per Component Relevent Standard for Components 2.20 Pipe Fittings a) Dimensional Major Measurement 100% As Per Technical Specification :: PY56309 REV:00 / As Per Components 2.20 Pipe Fittings a) Dimensional Major Measurement 100% As Per Technical Specification :: PY56309 REV:00 / As Per Components 2.21 Nats h) Coupling I) Equal Tee J) Cap k) U- bot IJ Anchor bots m Un Equal Tee J) Cap k) U- bot IJ Anchor bots m Un Equal Tee J) Cap k) U- bot IJ Anchor bots m Un Equal Tee J) Cap k) U- bot IJ Anchor bots m Un Equal Tee J) Cap k) U- bot IJ Anchor bots m Un Equal Tee J) Cap k) U- bot IJ Anchor bots m Un Equal Tee J) Cap k) U- bot IJ Anchor bots m Un Equal Tee J) Cap k) U- bot IJ Anchor bots m Un Equal Tee J) Cap k) U- bot IJ Anchor bots m Un Equal Tee J) Cap k) U- bot IJ Anchor bots m Un Equal Tee J) Cap k) U- bot IJ Anchor bots m Un Equal Tee J) Cap k) U- bot IJ Anchor bots m Un Equal Tee J) Cap k) U- bot IJ Anchor Jots m Un Equal Tee J) Cap k) U- bot	Records	v	2 2	w	-	v 1 1	DATE : 26.12.2018 Page 2 OF 3
PRODUCT HOOK UP PACKAGES BHEL SPEC : PY56309 REV:00 SI. No Components Characteristics Class Types of Check Quantum of Check Reference Documents Acceptance Norms 2.00 IN-PROCESS INSPECTION IN-PROCESS INSPECTION a) Dimensional A 2.10 Pipes & Tubes a) Dimensional Age and the superfloation Check 100% As Per Technical Specification : PY56309 REV:00 / As Per Component Relevent Standard for Components 2.00 Pipe Fittings a) Dimensional Age and the superfloation in relavent specification 100% As Per Technical Specification : PY56309 REV:00 / As Per Component Relevent Standard for Components 2.00 Pipe Fittings a) Dimensional Age and the superfloation in relavent specification 100% As Per Technical Specification : PY56309 REV:00 / As Per Component Relevent Standard for Components 2.01 Pipe Fittings a) Reducers b) Pipes c) Elbows d) Pipe Nipples e) Gasket f) Syphong JS tud with 2 Nuts h) Coupling I) Equal Tee J) Cap k) U- Bolts I) Anchor bolts m) Un Equal Tee J) Cap k) U- Bolts I) Anchor bolts m) Un Equal Tee hole Pipe Champ o) Fastners q) Flanges a) Dimensional Measurement 100% As Per Technical Specification : PY56309 REV:00 / As Per Component Relevent Standard for Components a) Dimensional a) Dimensional Major Measurement 100% Relevent Standard for Components	Records	v	2 2	w	-	v 1 1	Page 2 OF 3
3No Components Characteristics Class Types of Check Quantum of Check Reference Documents Acceptance Norms 2.00 IN-PROCESS INSPECTION IN-PROCESS INSPECTION a) Dimensional Jointon Mark / Punching Measurement 100% As Per Technical Specification : PYS6309 REV:00 / As Per Component Relevent Standard for Components 2.10 Pipes & Tubes a) Dimensional Joint fication Mark / Punching Major 100% As Per Technical Specification : PYS6309 REV:00 / As Per Component Relevent Standard for Components 2.20 Pipe Fittings a) Reducers b) Pipes c) Elbows d) Pipe Nipples e) Gasket f) Syphon g) Stud with 2 Nuts h) Coupling I) Equal Tee n) Pipe Champ o) Fastners q) Flanges a) Dimensional Measurement 100% As Per Technical Specification : PY56309 REV:00 / As Per Component Relevent Standard for Componen	Records	v	2 2	w	-	v 1 1	Pemaske
Image: state	Records	v	2 2	w	-	v 1 1	Measurement 100% Major Measurement 100% Major Idendification Check 100% As Per Technical Specification : PYS5309 REV:00 / As Per Component Relevent Standard for Component Relevent Standard for Component Inspection Report v 2 - 1
2.100 As Per Technical Specification : PY56309 REV:00 / As Per Component () Hydro Test 2.20 Pipes & Tubes 100% 4.20 Pipe Fittings 100% 2.21 Night S 100% 2.21 As Per Technical Specification : PY56309 REV:00 / As Per Component Relevent Standard for Components Pressure mentioned in relavent specification) 100% 2.20 Pipe Fittings a) Reducers b) Pipes c) Elbows d) Pipe Nipples e) Gasket 1 Syphong) Stud with 2 Nuts h) Coupling I) Equal Tee J) Cap k) U- Bolts I) Anchor bolts m) Un Equal Tee n) Pipe (Tamp o) Fastners q) Flanges a) Dimensional Major a) Dimensional a) Dimensional Major 100% As Per Technical Specification : PY56309 REV:00 / As Per Component Relevent Standard for Components Relevent Standard for Components	Report COC / Test Report COC / Test Report	v	2	- -		1	
2.10 Pipes & Tubes b) identification Mark / Punching c) Hydro Test Major Interstite 100% 2.20 Pipe Fittings 2.20 Pipe Fittings 2.20 Pipe Fittings 3) Reducers b) Pipes c) Elbows d) Pipe Nipples e) Gasket f) Syphon g) Stud with 2 Nuts h) Coupling i) Equal Tee j) Cap k) U- Bolts i) Anchor bolts m) Un Equal Tee n) Pipe (Clamp o) Fastners q) Flanges a) Dimensional Major Measurement 100% As Per Technical Specification : PY56309 REV:00 / As Per Components Relevent Standard for Components 21 Nuts h) Coupling i) Equal Tee n) Pipe (Clamp o) Fastners q) Flanges a) Dimensional Major 100% As Per Technical Specification : PY56309 REV:00 / As Per Component Relevent Standard for Components Relevent Standard for Components a) Dimensional Major 100% As Per Technical Specification : PY56309 REV:00 / As Per Component Relevent Standard for Components	Report COC / Test Report COC / Test Report	v	2			1	
Pipes & Tubes b) identification Mark / Punching Major Interstrement 100% As Per Technical Specification : PYS6309 REV:00 / As Per Component Relevent Standard for Components .20 Pipe Fittings .21 As Reducers b) Pipes (Elbows d) Pipe Nipples e) Gasket f) Syphon g) Stud with 2 Nuts h) Coupling I) Equal Tee j) Cap k) U- Boits I) Anchor bolts m) Un Equal Tee j) Cap k) U- b) Identification Mark / Punching Major Measurement 100% As Per Technical Specification : PYS6309 REV:00 / As Per Components Relevent Standard for Components 21 Nuts h) Coupling I) Equal Tee j) Cap k) U- Boits I) Anchor bolts m) Un Equal Tee n) Pipe Clamp o) Fastners q) Flanges a) Dimensional Major 100% As Per Technical Specification : PY56309 REV:00 / As Per Component Relevent Standard for Components Relevent Standard for Components Relevent Standard for Components a)Dimensional Major Measurement 100% As Per Technical Specification : PY56309 REV:00 / As Per Component Relevent Standard for Components	Report COC / Test Report COC / Test Report	v	2			1	
Image: space and sp	COC / Test Report COC / Test Report		2	-		1	
Image: space	Report COC / Test Report			-	+	-	
2.20 Pipe Fittings 100% a) Reducers b) Pipes c) Elbows d) Pipe Nipples o) Gasket f) Syphong) Stud with 2 Nuts h) Coupling (b) Equal Tee j) Cap k) U- Bolts I) Anchor bolts m) Un Equal Tee n) Pipe Clamp o) Fastners q) Flanges a) Dimensional Measurement 100% As Per Technical Specification : PY56309 REV:00 / As Per Component Relevent Standard for Components a) Dimensional a) Dimensional Measurement 100% As Per Technical Specification : PY56309 REV:00 / As Per Component Relevent Standard for Components	Report Inspection	v	2		T	1	
a) Reducers b) Pipes c) Elbows d) Pipe a) Dimensional Measurement 100% As Per Technical Specification : 2.21 Nuts h) Coupling () Equal Tee () Cap k) U- Bolts I) Anchor bolts m) Un Equal Tee n) Pipe a) Dimensional Measurement 100% As Per Technical Specification : (Iamp o) Fastners q) Flanges b) Identification Mark / Punching Measurement 100% Relevent Standard for Component Relevent Standard for Components	Inspection		2	· ·	- 1 - 1 - 1 - 1 - 1 - 1 - 1 - 1		
Nipples e) Gasket f) Syphon g) Stud with 2 Nuts h) Coupling i) Equal Tee j) Cap k) U- Bolts i) Anchor bolts m) Un Equal Tee j) Cap k) U- Clamp o) Fastners q) Flanges a) Dimensional Major Measurement 100% As Per Technical Specification : PY56309 REV:00 / As Per Component Relevent Standard for Components a) Dimensional a)Dimensional Measurement 100% PY56309 REV:00 / As Per Component Relevent Standard for Components						_	
121 Nuts h) Coupling i) Equal Tee j) Cap k) U- Bolts i) Anchor bolts m) Un Equal Tee j) Cap k) U- Clamp o) Fastners q) Flanges b) Identification Mark / Punching Major Idendification Check 100% As Per Technical Specification : PY56309 REV:00 / As Per Component Relevent Standard for Components a)Dimensional Measurement 100%					_	_	
Boits IJ Anchor bolts m) Un Equal Tee n) Pipe b) Identification Mark / Punching Iviajor Idendification Check 100% PY56309 REV:00 / As Per Component Relevent Standard for Components Idendification O Fastners q) Flanges a)Dimensional Measurement 100% PY56309 REV:00 / As Per Component	Report			T	Т		
a)Dimensional Measurement 100% Relevent Standard for Components		V	2	<u> </u>		1	
a)Dimensiona! Measurement 100%	Inspection						
	Report	Ý	2	·	1	1	
30 Condensating Bot	Inspection	v	2		T	1	
b)Hydro Static Test Pressure Major program and the static Test As Per Technical Specification		-		-	+	4	
relevent specification) Proceeding to the former of the specification relevant specificatio	Report	v	2	2	1		
	Inspection	-	-		\vdash	+	
PREPARED BY	Report	V	2	2	1	1	
	Image: Pressure mentioned in relavent specification Inspection Report V Z - 1 Major Measurement 100% As Per Technical Specification : Report V Z - 1 Major Measurement 100% As Per Technical Specification : Report V Z - 1 Major Measurement 100% As Per Technical Specification : Report V Z - 1 Major Measurement 100% As Per Technical Specification : Report V Z - 1 Major Measurement 100% As Per Technical Specification : Report V Z - 1 Inspection Report V Z - 1 1 1 Pressure mentioned in relavent specification 5% PY56309 REV:00 / As Per Components Inspection Report V Z - 1 Inspection Report V Z - 1 1 1 Pressure mentioned in relavent specification : PY56309 REV:00 / As Per Components Inspection Report						
ACTERISTIC UNDER P, W & V COLUMNS. * FOR ITEMS MARKED (TICK) IN COLUMN 'D', BHEL. OA SIG SERTIFICATES SHALL BE SUBMITTED TO BHEL FOR RECORDS. BHEL. OA SIG	NATURE & STA	MP	-	-	CI	UST	OMER SIGNATURE & CTANK
A STATE OF COMMENTED TO BHEL FOR RECORDS.							Δ
(Strain)	A.R.			X	Ĩ ¥	ſŶ	MOVKB
	5			/ \$, 0	0	/
							n / N
			-	1	a.		V Z D
			TIIV C	Kon	T-T-	TÀ	SIA RUT

				M	QAP NO : UEEPL/PED/QAP/359							
		CUSTOMER : M/s BHEL	: M/s BHEL - HYDERABAD BHEL P.O NO							REV :00		
		PROJECT : HPCL, VIZAB PRODUCT : HOOK UP PACKAGES				P.O DATE : 06.12.2018				DATE : 26.12.2018		
				ES		BHEL SPEC : PY56309 REV:0)					Page 3 OF 3
SI. No	Components	Characteristics	Class	Types of Check	Quantum of Check	Reference Accept Documents Norm			D P	Agen W	cy V	Remarks
	Valves Gate Valve		-									
2.40	Gate valve	a) Dimesional / Visuai	Major	As per Spec	100%	As Per Technical Specificatio	Dennet	1 1/	2	2	1	
		 b) Hydro test for Body, Seat & Back Sest 	Iviajor	As per test pressure mentioned in relavent	100%	PY56309 REV:00 / As Per Comp Relevent Standard for Compo	onent		2	2	1	
Z.50	Tube Fittings									-		
	a) Female Connector , Male Connector, Tube Union	a)Hydrostatic test	Major		100%			٧	2	1	1	1
2.51		b) Dismandling Test & Reassembly Test	Major		100%	Probably REV.00 / As Per Component		v	-	+	1	
		c) Proof Pressure Test	Major	specification.	100%		onent COC/Te	1 1	2	+	1	
		d) Dimesional	Major	Measurement	100%	Relevent Standard for Compor	ents Report	-	+	-	1	_
2.60	b) 2 Way Manifold Valve	a) Hydro test for Body, Seat	Major	As per test pressure mentioned in relavent	100%	1			2	1	1	
3.00	FINAL INSPECTION & TESTING			mendoned in relavent					1		<u> </u>	
	All Items as in BOM	a)Dimension, hydro, visual	Major	Measurement	10%		Inspectio Report	n v	2	1	1	
		b) Identification Mark / Punch	Major	Identification Check	10%	As Per Technical Specification : PY56309 REV:00 / As Per Component	Inspectio	n v	2	1	1	
3.10		c) BOM Check	Major	Witness of items as per BOM	100%			V	+	1	1	
		d) Chrome plating	Major	Certificate Review	100%	Relevent Standard for Compor	ents TC	v	2	2	1	
		e) IBR FORM INC	Major	Certificate Review	100%		тс	V	2	2	1	stamping to
4.00	PRESERVATION & PACKING							_	-	-	-	
4.1	All Items as in BOM	a) Packing	Major	Visual	100%	As Per BHEL Purchase Orde	Packing Li.	it √	2	1	1	
GEND: A	P: PERFORM, W: WITNESS, V: VERIFICATION. IN	DICATE 1		PREPAR	RED BY :		APPROVED BY	_	1	-		APPROVED BY :
S APPROI	CQS (OR BHEL NOMINATED INSPECTION AGENC' PRIATE AGAINST EACH COMPONENT	T) & 2 FOR VENDOR/SUB VENDOR	VENDOR'S	5 SIGNATURE & STAMP		BHE	, QA SIGNATURE &		,	-	cu	STOMER SIGNATURE & STAP
HARACT	ERISTIC UNDER P, W & V COLUMNS. * FOR ITEM	S MARKED (TICK) IN COLUMN 'D',					4/1			A	NV	enotio 1
ST CERT	IFICATES SHALL BE SUBMITTED TO BHEL FOR REC	CORDS.					WINDERS OUTMASK V					
								_	15	P		1211
Ĩ	ion not mentioned inspections Te, Il maturial show	d Activity	с 7	PI da		Eallows	recht	ov	SA	2	VUN	HH